ASSESSMENT OF MINERAL COMPOUNDS IN DIFFERENT POPULATIONS OF THYME (*THYMUS* L.)

Rodica BEICU, Adina BERBECEA, Sorina POPESCU, Georgeta POP, Giancarla VELICEVICI, Ana Maria IMBREA, Alina NEACŞU, M. BALINT, Ilinca-Merima IMBREA University of Life Sciences "King Michael I" from Timişoara, Aradului St. 119, Timişoara 300645, România

Corresponding author: adina_berbecea@usvt.ro

Abstract. The mineral profile of thyme, a species so often used as a medicinal plant or spice, represents a permanent and significant research topic for the fields of agronomy, chemotaxonomy, biochemistry. Previous studies have indicated a significant number of organic substances with high antimicrobial potential not only in cultivated but also in spontaneous populations of thyme, revealing the phytobiological value of these species. We are in a permanent search for new resources from the wild flora, necessary either for direct use or introduction into culture. In this context, the study evaluates the mineral profile related to 17 spontaneous populations of thyme identified in the Banat area, compared to a cultivated population, investigating the quality of the biological material analyzed. The content of total mineral substances (ash) in the analyzed populations varied between 1.19% in the population of Th. pannonicus ssp. auctus from the Silagiu area and 10.85% in the cultivated thyme (Th. vulgaris), observing the existence of individual variations depending on the species, but also depending on the harvesting area. The characteristics of the biotope are defining and influence the mineral profile of the thyme populations in natural areas. Among the mineral elements analyzed in the present work, those related to the analysis of the macroelement content are presented. The amount of calcium accumulated in the dry vegetable mass can represent a relevant indication as a species character, if it will be confirmed by other specialized studies.

Keywords: thyme, Lamiace (Labiatae), mineral profil, macroelements

INTRODUCTION

The Lamiaceae family arouses the interest of researchers from different fields due to the large number of genera, important from a medicinal and aromatic point of view. Among them, the genus *Thymus*, is well represented and groups over 200 species, spread all over the world. The species has been cultivated since ancient times, currently there are numerous studies that refer to its chemical composition and biological properties (JAVED *et al.*, 2013; URITU *et al.*, 2018).

It is known that the chemical composition of plants is significantly influenced by soil fertility and environmental factors, which are in close and direct correlation. The chemical composition varies within high limits, depending on the genotype, on the time of day or during the vegetation period (STAHL-BISKUP, 1991; KROL *et al.*, 2014; JAMALI *et al.*, 2013).

According to the latest research, about 6% of cormophytes have been studied for their pharmacological potential and only 15% have been evaluated for their phytochemical potential. (CRAGG &NEWMAN, 2013, ESPINOSA-LEAL *et al.*, 2018).

The species of the genus *Thymus* are recognized for the large amount of biologically active compounds (TOHIDI *et al.*, 2019; BEICU *et al.*, 2019; BORUGĂ *et al.*, 2014), products based on thyme extracts find applicability today in different fields, both in human medicine, (CIOBOTARU *et al.*, 2017; RAMCHOUN *et al.*, 2020), as well as in veterinary medicine (HOVEN *et al.*, 2003), as cosmetic and food additives (TAGHOUTI *et al.*, 2020).

In this regard, given the economic and pharmaceutical importance of the species of this genus, the clear identification of some spontaneous species, with significant phytomedicinal properties, can open new ways of valorization, by introducing them into culture. That is why the accurate determination of the species in the field, especially in scientific research, is absolutely necessary, in order to compare the data with similar ones from the specialized literature. The accuracy of results and interpretation regarding flora and vegetation studies, are closely related to taxonomic determination. Wild thyme is difficult to determine taxonomically, due to the similarity of the morphological characters of different populations, interspecific hybridization, causing confusion even for specialists. As a result, the development of any tool that brings value in the taxonomy of this species, is useful and necessary. In this sense, the present study aims to provide additional information regarding the chemical characteristics and mineral profile for 17 spontaneous populations of thyme, compared to a cultivated population, all from the Banat area.

MATERIAL AND METHODS

Biological material

The analyzed populations were harvested during the flowering period (May-June, 2019). The taxonomic determination was made on the basis of plant identification books (*Flora of Romania vol. VIII*, GUŞULEAC,1961; *Illustrated Flora of Romania*, CICÂRLAN, 2009; *Vascular plants from Romania*, SÂRBU *et al.*, 2013).

The samples taken were collected from different areas of Banat: samples P1 (*Th. glabrescens*) and P2 (*Th. pannonicus ssp. auctus*) come from Silagiu (Timiş); samples P3 (*Th. comosus* – Dobraia) and P4 (*Th. praecox ssp. janke* – Domogled Cruce) come from Domogled-Valea Cernei National Park (Caraş-Severin); samples P5 (*Th. dacicus* – Ostrov), P6 (*Th. dacicus* – Coronini Mila 1039), P7 (*Th. praecox ssp. janke* – Coronini Gaura cu Muscă), P8 (*Th. dacicus* – Lescovița), P9 (*Th. pulegioides ssp. chamaedrys* – Pojejena), P10 (*Th. pulegioides ssp. montanus* – Pojejena), from the Iron Gate Natural Park (Caraş-Severin); samples P11 (*Th. praecox ssp. polytrichus* – Semenic Peak), P12 (*Th. praecox ssp. polytrichus* – Gozna Peak), P13 (*Th. pulegioides ssp. montanus* – Caraşova), P16 (*Th. pulegioides ssp. pulegioides* – Nermet), come from Semenic-Cheile Caraşului National Park; sample P18 is the sample from the culture (*Th. vulgaris*) from Lovrin (Timiş). Samples voucher for each population were stored after identification in the herbarium of the Botany Department within the University of Life Sciences "King Mihai I" from Timişoara.

Determination of total mineral content

The analysis of the plant from the ash is a simple, safe and cheap method compared to the mineralization method with a mixture of HNO3 – HClO4 (CRISTA&RADULOV, 2009).

Samples of dry biological material were weighed for each studied population (500mg), placed in numbered ceramic vessels. The ceramic vessels were placed in a calciner (Nabertherm LE2/11) at 600°C for 10 hours to obtain ash. The resulting ash should have a uniform color (white or gray) and should not contain black coal dots.

Determination of mineral elements by atomic absorption spectroscopy (SAA)

In order to determine the macroelements by atomic absorption spectroscopy, the ash resulting from the calcination of the samples was treated with 10 mL of 20% HCl (SC Chimreactiv SRL, Bucharest).

The macroelements (potassium, calcium, magnesium) were determined by atomic absorption spectrophotometry (Varian 220 FAA spectroscopic equipment) through an official method certified by the AOAC (Association of Official Analytical Chemists) at the wavelength specific to each element. The calibration standard (ICP Multielement Standard Solution IV CertiPUR) was purchased from Merk. The reagents used were of analytical purity. Three

determinations per mineral element were performed for each sample. The results were expressed in g/kg dry plant mass.

RESULTS AND DISCUSSIONS

For each plant sample collected, the calcined mass was calculated, expressed in grams. The percentage of total mineral substances, relative to the dry plant sample, was determined. The average concentration for the 18 populations studied was $6.33\pm2.24\%$ (table 1).

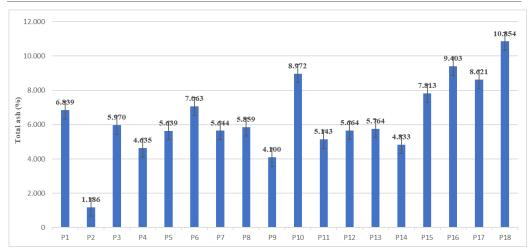
I	ai	<i>bl</i>	е	1

	i creentage of total filliota	substances in the analyzed	Sample	Calcined	Total
Sample	Population	Harvesting place	mass	sample mass	ash
Bumpie	ropulation	That vesting place	(g)	(g)	(%)
P1	Th. glabrescens	Silagiu (Timiș)	0.541	0.037	6.839
P2	Th. pannonicus ssp. auctus	Silagiu (Timiș)	0.506	0.006	1.186
P3	Th. comosus	Dobraia (Caraș-Severin)	0.536	0.032	5.970
P4	Th. praecox ssp. janke	Domogled (Caraș-Severin)	0.561	0.026	4.635
P5	Th. dacicus	Ostrov (Caraș-Severin)	0.532	0.03	5.639
P6	Th. dacicus	Coronini (Caraș-Severin)	0.538	0.038	7.063
P7	Th. praecox ssp. janke	Coronini (Caraș-Severin)	0.815	0.046	5.644
P8	Th. dacicus	Lescovița (Caraș-Severin)	0.512	0.03	5.859
P9	Th. pulegioides ssp. chamaedrys	Pojejena (Caraș-Severin)	0.561	0.023	4.100
P10	Th. pulegioides ssp. montanus	Pojejena (Caraș-Severin)	0.535	0.048	8.972
P11	Th. praecox ssp. polytrichus	Gozna (Caraș-Severin)	0.525	0.027	5.143
P12	Th. praecox ssp. polytrichus	Semenic (Caraș-Severin)	0.512	0.029	5.664
P13	Th. pulegioides ssp. pulegioides	Valiug (Caraș-Severin)	0.746	0.043	5.764
P14	Th. pulegioides ssp. chamaedrys	Carașova (Caraș-Severin)	0.538	0.026	4.833
P15	Th. pulegioides ssp. montanus	Carașova (Caraș-Severin)	0.512	0.04	7.813
P16	Th. pulegioides ssp. pulegioides	Carașova (Caraș-Severin)	0.553	0.052	9.403
P17	Th. pulegioides ssp. pulegioides	Nermet (Caraș-Severin)	0.522	0.045	8.621
P18	Th. vulgaris	Lovrin (Timiș)	0.562	0.061	10.854

Percentage of total mineral substances in the analyzed *Thymus* populations

The content of total mineral substances (ash) in the analyzed populations varied between 1.19% in the population of *Th. pannonicus ssp. auctus* from the Silagiu area and 10.85% in the cultivated thyme (*Th. vulgaris*), depending on the sample, and falls within the limits of the values found for the genus *Thymus* in the specialized literature (TOMESCU *et al.*, 2015).

Mineral elements are of great interest from a biological point of view, as they have numerous functions in carrying out biochemical processes in plant cells (SOETAN *et al.*, 2010).



Research Journal of Agricultural Science, 55 (1), 2023; ISSN: 2668-926X

Figure 1. Individual variations ash content, by species and harvest area

Table 2

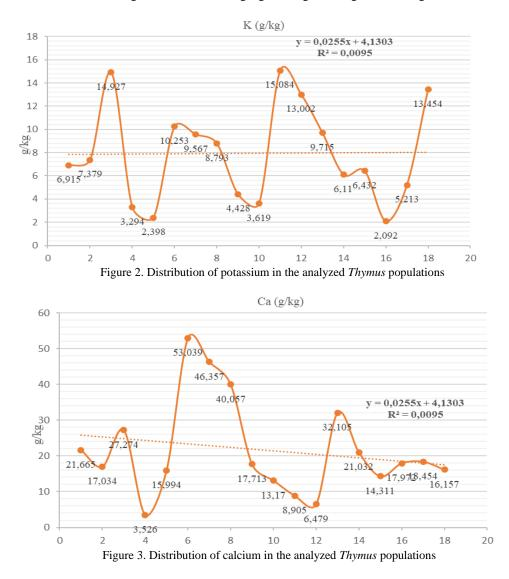
Sample	Population	Harvesting place	K (g/kg)	Ca (g/kg)	Mg (g/kg)
P1	Th. glabrescens	Silagiu (Timiș)	6.915	21.665	4.978
P2	Th. pannonicus ssp. auctus	Silagiu (Timiş)	7.379	17.034	4.119
P3	Th. comosus	Dobraia (Caraș-Severin)	14.927	27.274	3.864
P4	Th. praecox ssp. janke	Domogled (Caraș-Severin)	3.294	3.526	1.319
P5	Th. dacicus	Ostrov (Caraș-Severin)	2.398	15.994	3.733
P6	Th. dacicus	Coronini (Caraș-Severin)	10.253	53.039	6.491
P7	Th. praecox ssp. janke	Coronini (Caraș-Severin)	9.567	46.357	5.930
P8	Th. dacicus	Lescovița (Caraș-Severin)	8.793	40.057	6.580
P9	Th. pulegioides ssp. chamaedrys	Pojejena (Caraș-Severin)	4.428	17.713	3.982
P10	Th. pulegioides ssp. montanus	Pojejena (Caraș-Severin)	3.619	13.170	2.886
P11	Th. praecox ssp. polytrichus	Semenic (Caraș-Severin)	15.084	8.905	2.381
P12	Th. praecox ssp. polytrichus	Gozna (Caraș-Severin)	13.002	6.479	3.459
P13	Th. pulegioides ssp. pulegioides	Valiug (Caraș-Severin)	9.715	32.105	6.034
P14	Th. pulegioides ssp. chamaedrys	Carașova (Caraș-Severin)	6.110	21.032	4.699
P15	Th. pulegioides ssp. montanus	Carașova (Caraș-Severin)	6.432	14.311	4.826
P16	Th. pulegioides ssp. pulegioides	Carașova (Caraș-Severin)	2.092	17.972	4.083
P17	Th. pulegioides ssp. pulegioides	Nermet (Caraș-Severin)	5.213	18.454	4.255
P18	Th. vulgaris	Lovrin (Timiş)	13.454	16.157	5.082

Content of macroelements in the analyzed Thymus populations

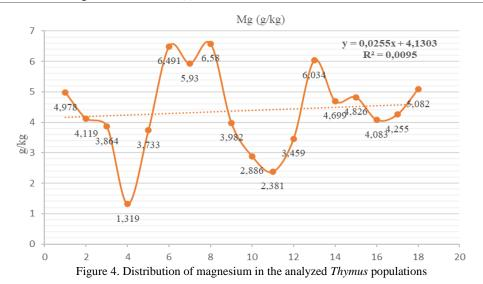
It is important to state that the mineral profile of a *Thymus* population is influenced by the characteristics of the area of origin (soil type, climate, thermal regime, precipitation regime, etc.). A heterogeneous distribution of macroelements is noted in the 18 *Thymus* populations studied (figure 1). The distribution of macroelements by species is in accordance with the data from the specialized literature (IMBREA *et al.*, 2016; ARCEUSZ *et al.*, 2010).

The macroelements identified in the 18 *Thymus* populations studied, were the following: potassium, with an average value of $7,926 \pm 4,198$ g/kg, calcium, with an average value of $21,736 \pm 13,384$ g/kg and magnesium, with an average value of $4,372 \pm 1,394$ g/kg.

The individual values detected in the thyme populations studied, are shown in table 2, and the distribution diagram in the following figures: figure 2, figure 3 and figure 4.







Research Journal of Agricultural Science, 55 (1), 2023; ISSN: 2668-926X

At the individual level, the maximum amount of potassium (Figure 2) was detected in the population of *Th. praecox ssp. polytrichus* from Semenic Peak (15.084 g/kg), and the minimum amount was detected in the population of *Th. pulegioides ssp. pulegioides* (2.092 g/kg) from the Caraşova area. Elevation values of potassium, close to the maximum value, were recorded in the endemic species *Th comosus* collected from the Dobraia area (Iron Gate Natural Park). The potassium content values, are similar to the data obtained in other studies (IMBREA *et al.*, 2016; KADIFKOVA-PANOVSKA *et al.*, 1997; KUCUKBAY&KUYUMCU, 2010).

The maximum amount of calcium (Figure 3) was detected in the population of Th. dacicus from the Coronini area (53.039 g/kg), and the minimum amount was detected in the population of Th. praecox ssp. janke from the Domogled Cruce area (3.526 g/kg). In the specialized literature, the values reported for this macroelement vary around 18-20 g/kg.

Regarding the analysis of magnesium content (Figure 4), the maximum values were recorded in the population of *Th. dacicus* from the area of Lescovița (6.580 g/kg), followed by the population belonging to the same species *Th. dacicus*, from the Coronini area (6.491 g/kg). The minimum amount was detected for the population of *Th. praecox ssp. janke* from the Domogled area (1.319 g/kg). The results are similar to the data reported in the specialized literature for the genus *Thymus*.

CONCLUSIONS

The results of the study indicate variations in the recorded values, both according to the analyzed genotype and also according to the biotope conditions. The content of total mineral substances (ash), for the wild populations analyzed, varied between 1.19% in the population of *Th. pannonicus ssp. auctus* from the Silagiu area and 9.403% for *Th. pulegioides ssp. pulegioides* from the Nermet area. The highest value, was recorded for the cultivated population of *Th. vulgaris*, harvested from Timiş area (Lovrin) by 10.854%.

The potassium content varied widely, being between 2 g/kg and 15 g/kg, depending on the species and location. In the cultivated species, the potassium value was 13.454 g/kg, among the wild populations, only two exceeded this value, *Th. comosus* (Coronini) and *Th. praecox ssp. polytrichus* (Semenic).

Research Journal of Agricultural Science, 55 (1), 2023; ISSN: 2668-926X

Regarding the calcium content, we recorded variations between 3 g/kg and 53 g/kg, over 60% of the analyzed wild populations, exceeded the calcium content of the cultivated thyme. Also, significantly higher values were recorded, compared to those reported in the specialized literature for the genus *Thymus*. Regarding this aspect, three spontaneous populations, with a calcium content of over 40 g/kg were highlighted (*Th. dacicus* - Lescovița, *Th. praecox ssp. janke* - Coronini, *Th. dacicus* - Coronini). It should be noted that, within the species *Th. dacicus*, we observe two of the highest values, while the species from Ostrov records much lower values, similar to the cultivated population. Similar content variation, depending on the harvesting area, we also observe in the case of the population *Th. praecox ssp. janke*, the sample collected from Coronini was reaching a value close to the maximum content reported, while the sample from Domogled was determined as the minimum value.

The magnesium content values, were recorded between 1 g/kg and 6 g/kg, being close to the data reported in other studies. Less variation in the content of this macroelement is observed, both within the genus and also according to the location.

BIBLIOGRAPHY

- ARCEUSZ, A., RADECKA, I., WESOLOWSKI, M., 2010 Identification of diversity in elements content in medicinal plants belonging to different plant families. *Food Chemestry*, 120: 52-58.
- BEICU, R., ALEXA, E., OBIȘTIOIU, D., COCAN, I., IMBREA, F., POP, G., CIRCIOBAN, D., MOISA, C., LUPITU, A., COPOLOVICI, L., COPOLOVICI, D.M., IMBREA, I.M., 2021 – Antimicrobial potential and phytochemical profile of wild and cultivated populations of Thyme (*Thymus* sp.) growing in Western Romania. Plants, 10:1833.
- BORUGĂ, O., JIANU, C., MIȘCĂ, C., GOLEȚ, I., GRUIA, A.T., HORHAT, F.G., 2014 *Thymus vulgaris* essential oil: chemical composition and antimicrobial activity. Journal of medicine and life, 7(3): 56-60.
- CIOBOTARU, G.V., IMBREA, I.M., COPOLOVICI, D., DUMITRASCU, V., POP, G., 2017 Antiseptic propertis of esential oils and some aspects regarding their extraction from some species of medicinal plants. Research Journal of Agricultural Science, 49(4): 435-440.
- CIOCÂRLAN V., 2009 Flora ilustrată a României. Ed. Ceres, București, pp: 662-667.
- CRAGG, G.M., NEWMAN, D.J., 2013 Natural products: a continuing source of novel drug leads. Biochim Biophys Acta., 1830: 3670–3695.
- CRISTA, F., RADULOV, I., 2009 Agrochimie aplicatii practice. Agroprint, Timişoara, pp: 30-35.
- ESPINOSA-LEAL, C.A., PUENTE-GARZA, C.A., GARCÍA-LARA, S., 2018 In vitro plant tissue culture: means for production of biological active compounds. Planta, 248 (1): 1-18.
- GUŞULEAC M., 1961 Thymus L., In SĂVULESCU TR. (Redactore Principali), Redactore Tomi NYÁRÁDY E.I., Collarobatores Tomi VIII: BELDIE AL., BUIA AL., GRINŢESCU GH., GRINŢESCU I., GUŞULEAC M., MORARIU I., NYÁRÁDY A., NYÁRÁDY E.I., PAUCĂ A., PRODAN I., RĂVĂRUŢ M., ŢOPA EM., Flora României, vol. VIII, Ed. Acad. Române, București, pp: 301-334.
- HOVEN, R., ZAPPE, H., ZITTERL-EGLSEER, K., JUGL, M., FRANZ, C., 2003 Study of the effect of Bronchipret on the lung function of five Austrian saddle horses suffering recurrent airway obstruction (heaves). Vet. Rec., 152 (18): 555-557.
- IMBREA, I.M., RADULOV, I., NICOLIN, A., IMBREA, F., 2016 Analysis of macroelements content of some medicinal and aromatic plants using flame atomic absorption spectrometry (FAAS). Romanian Biotechnological Letters, 21(4):11642-11649.
- JAMALI, A.C., KASRATI, A., BEKKOUCHE, K., HASSANI, L., WOHLMUTH, H., LEACH, D., ABBAD, A., 2013 Phenological changes to the chemical composition and biological activity of the essential oil from Moroccan endemic thyme (*Thymus maroccanus* Ball). Industrial Crops and Products, 49: 366-372.
- JAVED, H., ERUM, S., TABASSUM, S., AMEEN, F., 2013 An overview on medicinal importance of *Thymus* vulgaris. Journal of Asian Scientific Research, 3(10): 974–982.

Research Journal of Agricultural Science, 55 (1), 2023; ISSN: 2668-926X

- KADIFKOVA-PANOVSKA, T., STAFILOV, T., BAUER, S., KULEVANOVA, S., DOREVSKI, K., 1997 Determination of some macro and microelements in *Thymus moesiacus* Velen. (Lamiaceae) and its water extracts by atomic absorption spectrometry. Macedonian Journal of Ecology and Environment, 5(1): 29–33.
- KROL, B., KIELTYKA-DADASIEWICZ, A., 2015 Yield and herb quality of thyme (*Thymus vulgaris* L.) depending on harvest time. Turk. J. Field Crops, 20(1): 78-84.
- KUCUKBAY, F.Z., KUYUMCU, E., 2010 Determination of trace element content of *Thymus* species from Turkey. Turk. J. Chem., 34: 911-919.
- RAMCHOUN, M., KHOUYA, T., HARNAFI, H., AMRANI, S., ALEM, C., BENLYAS, M., KASBI-CHADLI, F., NAZIH, E.H., NGUYEN, P., OUGUERRAM, K., 2020 – Effect of aqueous extract and polyphenol fraction derived from *Thymus atlanticus* leaves on acute hyperlipidemia in the Syrian golden hamsters. Evid Based Complementary Altern Med. 2020;
- SÂRBU I., ȘTEFAN N., OPREA A., 2013 Plante vasculare din România. Determinator ilustrat de teren. Ed. Victor B. Victor, București, pp. 666-674.
- SOETAN, K.O., OLAIYA, C.O., OZEWOLE, O.E., 2010 The importance of mineral elements for humans, domestic animals and plants: A rewiew. *African Journal of Food Science*, 4(5): 200-220 (2010).
- STAHL-BISKUP E., 1991 The Chemical Composition of *Thymus* Oils: A Review of the Literature 1960 1989, Journal of Essential Oil Research, 3(2): 61-82.
- TAGHOUTI, M., MARTINS-GOMES, C., FÉLIX, L.M., SCHÄFER, J., SANTOS, J.A., BUNZEL, M., NUNES, F.M., SILVA, A.M., 2020 – Polyphenol composition and biological activity of *Thymus citriodorus* and *Thymus vulgaris*: comparison with endemic Iberian *Thymus* species. Food Chem., 331:127362.
- TOHIDI, B., RAHIMMALEK, M., ARZANI, A., SABZALIAN, M.R., 2019 Thymol, carvacrol, and antioxidant accumulation in *Thymus* species in response to different light spectra emitted by light-emitting diodes. Food Chem., 307:125521.
- TOMESCU, AL., RUS, C., POP, G., ALEXA, E., RADULOV, I., IMBREA, I.M., NEGREA, M., 2015 Researches regarding proximate and selected elements composition of some medicinal plants belonging to the Lamiaceae Family. Revista Lucrări Științifice Seria Agronomie, Iasi, 58(2): 175-180.
- URITU, C.M., MIHAI, C.T., STANCIU, G.D., DODI, G., ALEXA-STRATULAT, T., LUCA, A., LEON-CONSTANTIN, M.M., STEFANESCU, R., BILD, V., MELNIC, S., TAMBA, B.I., 2018 – Medicinal plants of the Family Lamiaceae in pain therapy: A Review. Hindawi Pain Research and Management, ID 7801543, 44 pp.